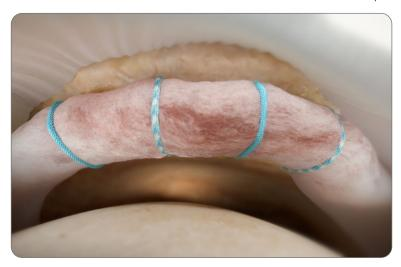


# **♣** Q-FIX° KNOTLESS All-Suture Anchor

- Designed for controlled tensioning post deployment<sup>1</sup>
- Suture lock feature allows for best in class soft tissue security\*2





#### Watch

Q-FIX KNOTLESS All-Suture Achor Hip Labral Repair Animation

## Streamlined suture shuttling<sup>2</sup>



1. Deploy




2. Pass



3. Shuttle



4. Tension & Suture Lock



**NOTE:** Both a standard and inverted repair of the labrum is possible based on suture passing technique \*as compared to the competitive device in cyclic benchtop testing

<sup>\*\*</sup>as compared in benchtop testing

## **+** Q-FIX<sup>⋄</sup> All-Suture Anchor Family

### Superior biomechanics

- The Q-FIX All-Suture Anchor Family provides market leading biomechanical performance \*2-8
- Q-FIX anchors have 360° subcortical radial expansion leading to best-in class anchor fixation\*\*<sup>3-10</sup>
  Figure 1
- Provides the benefits of a small, soft anchor with the anchor fixation charcteristics similar to or greater than traditional solid body anchors<sup>4,7,11,12</sup>

## Consistent deployment

 Active deployment against the inserter shaft consistently sets the anchor to at least 140N; contributing to high pull-out performance and low displacement during cyclic loading

#### **Curved instrumentation**

The Curved Instrumentation has intuitive visual and tactile cues that facilitate drill guide positioning and anchor placement<sup>13</sup>

- The crescent-shaped laser mark indicates the orientation of the curvature
- The vertical laser mark indicates the trajectory of the drill bit


Q-FIX Curved Drill Guide can improve access to challenging hip anatomy.<sup>13</sup>



Inserter is 2mm below bone surface



Radial expanding deployment



Showcasing consistent active deployment across the Q-FIX All-Suture Anchor Family

 $<sup>\</sup>hbox{``as compared to competitive all-suture anchors in cyclic and fixation/pull-out benchtop testing}$ 

<sup>\*\*</sup>as compared to competitive devices in fixation/pull-out benchtop testing

<sup>\*\*\*</sup>as demonstrated in benchtop testing

## **Versatile Offerings**

The Q-FIX° All-Suture Anchor Family offers several options to meet the needs across orthopedic procedures or surgical preferences:

Repair construct	Q-FIX Anchor	Suture Type	# of Sutures
Knotless	Q-FIX KNOTLESS (1.8mm)	#2 Suture	Single loaded
		MINITAPE°	
Knotted	<b>Q-FIX MINI</b> (1.8mm)	#2 Suture	
	<b>Q-FIX</b> (1.8mm)	#2 Suture	
		MINITAPE <sup>0</sup>	

<sup>\*</sup>Available for use with curved instrumentation

# **+ MINITAPE°**Suture Tape

MINITAPE Suture Tape has a low profile and coreless design, which has been shown to offer a lower and more evenly distributed level of pressure\*14

The suture tape is conveniently tapered into #2 sutures for use with existing Smith+Nephew suture manipulation devices<sup>15</sup>



# Ordering information

ESS All-Suture Anchors*
Description
Q-FIX KNOTLESS All-Suture Anchor, 1.8mm, with one MINITAPE suture, blue
Q-FIX KNOTLESS All-Suture Anchor, 1.8mm, with one MINITAPE suture, co-braid blue
Q-FIX KNOTLESS All-Suture Anchor, 1.8mm, with one ULTRABRAID suture, blue
Q-FIX KNOTLESS All-Suture Anchor, 1.8mm, with one ULTRABRAID suture, cobraid-blue
re Anchors Pre-loaded with ure*
Q-FIX All-Suture Anchor, 1.8mm, with one MINITAPE Suture, cobraid-white
Q-FIX All-Suture Anchor, 1.8mm, with one MINITAPE Suture, blue
re Anchors Pre-loaded with E Suture
Q-FIX MINI All-Suture Anchor, 1.8mm, with one MAGNUMWIRE Suture, cobraid-wire
Q-FIX All-Suture Anchor, 1.8mm, with one MAGNUMWIRE Suture, cobraid-blue

<sup>\*</sup> Legal manufacturer is Smith & Nephew, Inc. 150 Minuteman Road Andover, MA 01810 USA

Q-FIX Disposa	able kits	
72290126	Q-FIX MINI All-Suture Anchor Disposable Kit XL, 1.8mm, includes drill, crown drill guide and sharp obturator	
25-1810	Q-FIX All-Suture Anchor Disposable Kit, 1.8mm, includes drill, fish mouth tip drill guide and sharp obturator	
25-1811	Q-FIX All-Suture Anchor Disposable Kit XL, 1.8mm, includes drill, crown tip drill guide and sharp obturator	
Q-FIX Reusab	le Accessories	
Reference #	Description	
72290032	Q-FIX All-Suture Anchor Drill Guide, fish mouth tip, 1.8mm, nonsterile, reusable	
72290034	Q-FIX All-Suture Anchor Drill Guide XL, crown tip, 1.8mm, nonsterile, reusable	
72290120	Q-FIX All-Suture Anchor Curved Drill Guide, crown tip, 1.8mm, nonsterile, reusable	
72290119	Q-FIX All-Suture Anchor Curved Drill Guide XL, crown tip, 1.8mm, nonsterile, reusable	
72290033	Q-FIX All-Suture Anchor Obturator, 1.8mm, nonsterile, reusable	
Q-FIX Disposa	able Accessories	
72290124	Q-FIX MINI All-Suture Anchor Twist Drill, 1.8mm, sterile, disposable	
72290030	Q-FIX All-Suture Anchor Twist Drill, 1.8mm, sterile, disposable	
72290118	Q-FIX All-Suture Anchor Flexible Drill, 1.8mm, sterile, disposable	

Products may not be available in all markets because product availability is subject to the regulatory and/or medical practices in individual markets. Please contact your Smith+Nephew representative or distributor if you have questions about the availability of Smith+Nephew products in your area.

For detailed product information, including indications for use, contraindications, precautions and warnings, please consult the product's applicable Instructions for Use (IFU) prior to use.

# Learn more at smith-nephew.com

Smith & Nephew, Inc. 150 Minuteman Road Andover, MA 01810 USA www.smith-nephew.com T +978 749 1000 US Customer Service: +1 800 343 5717 Manufactured by: ArthroCare Corporation 7000 West William Cannon Drive Austin. TX 78735. USA

°Trademark of Smith+Nephew. All trademarks acknowledged. ©2024 Smith+Nephew. All rights reserved. 42943 V2 11/24

#### References

1. Smith and Nephew 2024. Q-FIX KNOTLESS Claims Report. Internal Report 10141818 Rev A 2. Smith and Nephew 2024. Q-FIX KNOTLESS Claims Report. Internal Report 10144423 Rev B 3. Barber FA, Herbert MA. All-Suture Anchors: Biomechanical Analysis of Pullout Strength, Displacement, and Failure Mode. Arthroscopy. 2017;33(6):1113-1121. 4. Douglass NP, Behn AW, Safran MR. Cyclic and Load to Failure Properties of All-Suture Anchors in Synthetic Acetabular and Glenoid Cancellous Bone. Arthroscopy. 2017;33(5):977-985 e975. 5. Ruder JA, Dickinson EY, Peindl RD, Habet NA, Trofa DP, Fleischli JE. Cyclic and Load-to-Failure Properties of All-Suture Anchors in Human Cadaveric Shoulder Glenoid Bone. Arthroscopy. 2019;35(7):1954-1959 e1954. 6. Ergun S, Akgun U, Barber A, Karahan M. The Clinical and Biomechanical Performance of All-Suture Anchors: A Systematic Review. Arthroscopy. 2020; 2(3): e263-e275. 7. Smith and Nephew 2023. Q-FIX with MINITAPE Claims Report. Internal Report. 10090792- Revision A 8. ArthroCare Corporation 2017. Report: Design Verification, 1.8mm Q-FIX MINI Soft Suture Anchor P/N 49190-03 Rev. B. 9. ArthroCare 2019. Comparative Testing of Bone Anchor Devices, 1.8mm Q-FIX Mini Soft Suture Anchor P/N 49193-02 Rev.B 10. Nagra NS, Zargar N, Smith RD, Carr AJ. Mechanical properties of all-suture anchors for rotator cuff repair. Bone Joint Res. 2017;6(2):82-89. 11. Bernardoni E, Frank RM, Veera SS, et al. Biomechanical Analysis of All-Suture Anchor Fixation for Rotator Cuff Repair. Orthop J Sports Med. 2018;6(7 suppl4). 12. Saper MG, Meijer K, Winnier S, Popovich J, Andrews JR, Roth C. Biomechanical Evaluation of Classic Solid and All-Soft Suture Anchors for Medial Patellofemoral Ligament Reconstruction. The American journal of sports medicine. 2017;45(7):1622-1626. 13. ArthroCare Corporation 2017. Report: Design Validation, Q-FIX Reusable Curved Drill, Invine CA. P/N 92017-01 Rev. A. 14. Smith + Nephew 2013. ULTRATAPE Pressure Film Testing. 15001847. Rev A. 15. Smith + Nephew 2016. Feasability, MINITAPE Knot Stack