SmithNephew

Accessing Implant Leaflet Online

Further information for patients

After surgery implanting a Smith+Nephew device, you were handed an envelope with implant card(s). Follow these steps to download a patient leaflet with more detailed information about your implant.

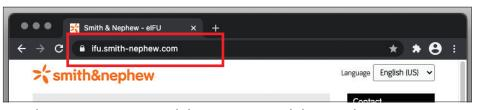
The leaflet is available on the Smith+Nephew Instructions for Use website. Follow these instructions to find, view, and download the Implant Product Information leaflet for your specific device.

Take your implant folder out of the envelope. Open the folder so your first implant card is visible.



STEP 1

Navigate to **ifu.smith-nephew.com** in any web browser

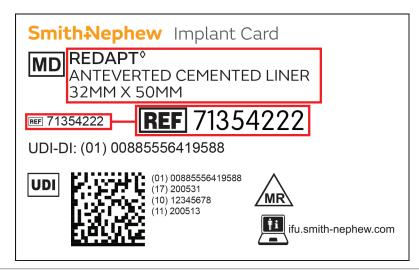


Website is accessible/compatible with....



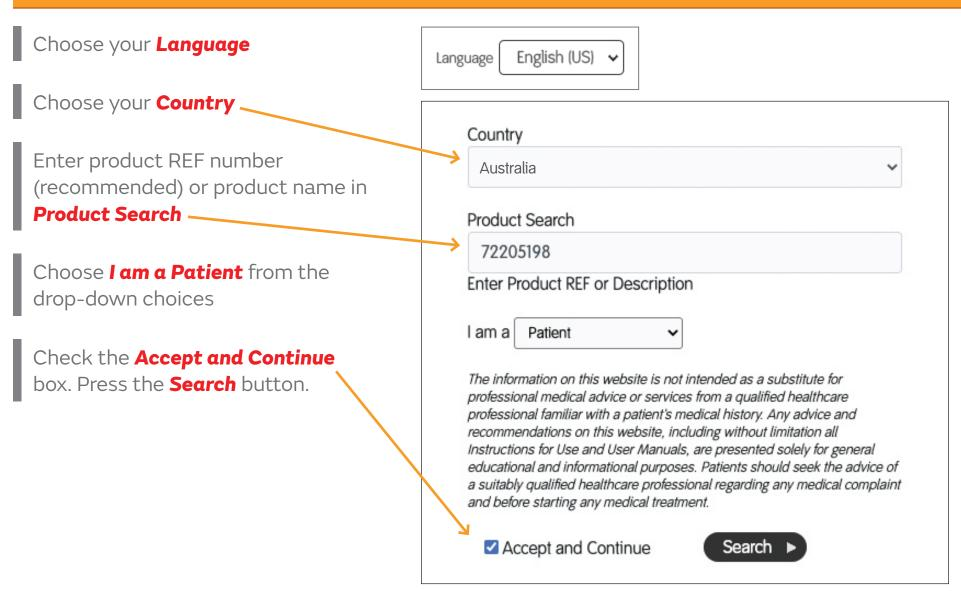
STEP 2

Locate the product **REF Number** and **Product Name** located on the Implant Card



SmithNephew

STEP 3



Smith-Nephew

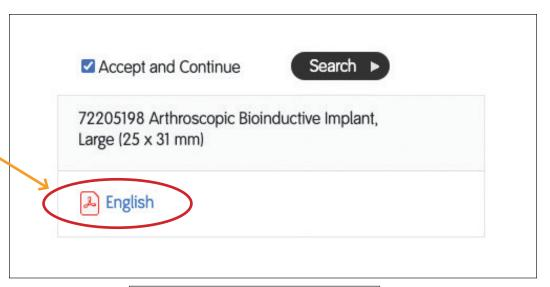
STEP 4

A search result will appear below the Search button

Click on the language of the PDF

The document will open or download to your digital device

Print and/or save the leaflet





Smith-Nephew

How to Request a Paper Copy of an Implant Leaflet

STEP 1:

Locate the **Contact** information on the right side of the home page (**ifu.smith-nephew.com**)

Contact

If you have difficulties accessing documents or would like to request a printed copy at no extra cost, please click the "Request Now" button below.

Request Now ▶

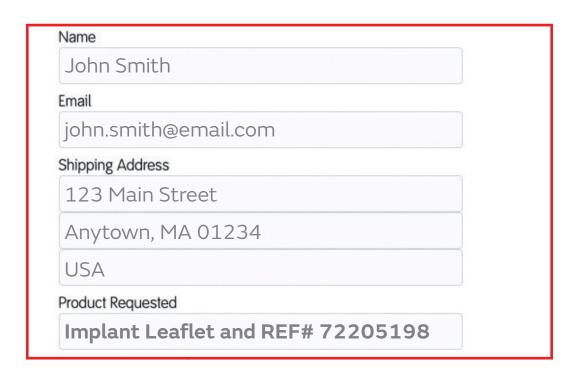
or contact Customer Service 13 13 60

Printed copies will be delivered within 7 calendar days.

For Over the Phone:

Call Customer Service at **13 13 60**. Follow the operator instructions to request a paper copy of the implant leaflet.

Select the **Request Now** button. Fill out and submit the electronic form.



Note: Type "Implant Leaflet, REF# XXXXXXXX" for Product Requested. See Step 2 from the first page to find the REF# on the Implant Card.

©2021 Smith+Nephew. All rights reserved.